

#### PS1250.2

The ZP787-2 is a waterproof, surface mounting, call point providing a manual means of initiating a fire alarm. Rated at IP67, the unit is designed for outdoor applications or in systems where the ingress of water can be expected, for example where hygiene requirements demand regular washing or hosing down of the protected area.

Complying with EN 54 Part 11, the ZP787-2 is suitable for installations meeting the recommendations of BS 5839 Part 1. The callpoint is approved by several international approval bodies

Intended to provide a rugged, reliable means of initiating a fire alarm, the call point can be particularly useful where a manual means of activation, has to be provided outdoors. The enclosure is constructed of red high impact plastic, clearly labeled fire.

The unit is operated by breaking a frangible glass element with finger pressure.

Glass elements have clear vinyl coatings on the front surface to prevent operator injury and to inhibit the release of loose fragments, as the glass is broken.

Installed as part of the ZP3 analogue addressable system, up to 127 devices (call points, sensors and interface units) can be connected to each of the control panel loops. All loop devices incorporate switch settings enabling them to be assigned a unique address, which is polled by the panel every two seconds.

System testing is carried out by using a special test key which is inserted into a slot in the base of the call point moulding, the glass element drops allowing the device to operate.

For locations where accidental or malicious use may occur, the operation of the unit can be restricted by the addition of a hinged, clear polycarbonate, front cover (Z-CPC). For further protection the cover can be secured by a breakable seal (Z-CCS-1). In use the seal must be broken, prior to raising the cover.



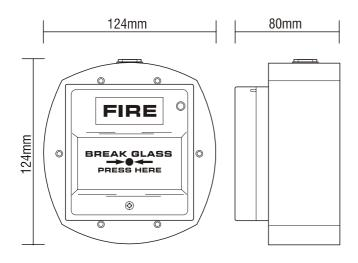
# ZP787-2

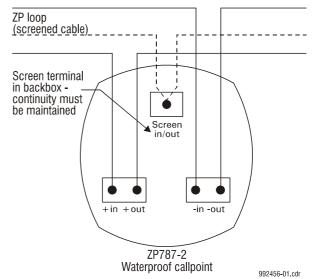
## Addressable Waterproof Callpoint

- IP 67 rating
- Addressable
- Complies with BS 5839 Part 2 and pr EN 54 Part 11
- System test facility via test key
- Operated by finger pressure

#### **Dimensions**

### Wiring Diagram





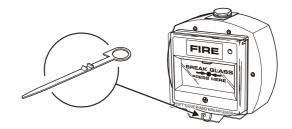
#### Accessories



**Z-CPC** Protective cover



Z-CPG1 Spare glasses (5)



Z-CCS1 Breakable cover seal

992455-01.cdr

CE

## Specification

ZP787-2 Model No. Specification EN54 Pt11

Description Addressable callpoint - waterproof Compatibility All ZP analogue addressable systems

Mounting Surface

Wiring ZP loop - 2 cores plus screen - screen

continuity must be maintained

Monitoring:

Open and short circuit loop wiring faults

Operating principle Micro switch

Red indicator (LED) in alarm Indication

Operating voltage 16 to 22 Vdc 600 μΑ Current (quiescent) Current (alarm) 700 μΑ

Environmental:

Outdoor use **Application** 

EN60529 rating IP67

-10°C to +75°C Temp range

**EMC** CE marked (EEC89/336)

Construction:

Moulded ABS Material

130mm (H) x 124mm (W) x 60mm (D) **Dimensions** 

Colour Red Weight 400g

8 Newmarket Court Chippenham Drive Kingston Milton Keynes MK 10 0AQ United Kingdom Telephone +44 (0) 1908 281981 Fax +44 (0) 1908 282554 email zitonuk@ziton.spx.com

Ziton (Pty) Ltd Ziton House 555 Voortrekker Road Maitland 7405 PO Box 181 Maitland 7404 South Africa Telephone +27 (0)21 506 6000 Fax +27 (0)21 506 6100 email zitonsa@ziton.spx.com

Copyright © Ziton Ziton reserves the right to change specifications without notice in order to improve products or manufacturing methods. Although every effort is made to avoid errors, we reserve the right to correct typographical, photographic, clerical or printing errors.